
Black Moor Goldfish: A Comprehensive Guide to the Captivating Black Moor Variety





Black Moor Goldfish by Clarice Brough

★★★★ 4.7 out of 5

Language : English

File size : 958 KB

Text-to-Speech : Enabled

Screen Reader : Supported

Enhanced typesetting : Enabled

Print length : 17 pages

In the realm of ornamental fish, the Black Moor Goldfish stands as a captivating enigma. With its distinctive physical attributes and enigmatic origins, this variety has enchanted hobbyists and connoisseurs alike for centuries.

Origins and History

The precise lineage of the Black Moor Goldfish remains shrouded in mystery. However, it is believed to have originated from the Ryukin Goldfish, a Japanese variety known for its dorsal, anal, and caudal fins that flow elegantly like a traditional Japanese kimono.

Historical records suggest that a mutation within the Ryukin stock resulted in the development of a telescoping eye. This anatomical anomaly, characterized by protruding and fluid-filled eyes, is the defining feature of the Black Moor Goldfish.

Enthralling Characteristics

- Telescoping Eyes: The most striking feature of the Black Moor Goldfish is its mesmerizing telescoping eyes. These spherical orbs protrude from the head like delicate bubbles, giving the fish a distinctive and otherworldly appearance.
- Black Veiltail Finnage: The Black Moor Goldfish is adorned with flowing and graceful veiltail fins. These fins, which extend from the dorsal, anal, and caudal regions, are typically a deep black color, creating a striking contrast against the fish's golden body.

- Golden Body: Beneath the flowing veiltail fins lies a vivid golden body. The coloration ranges from shimmering gold to deep orange, resembling a precious ornament.
- Moderate Size: The Black Moor Goldfish is a relatively large variety, typically reaching a length of 6-8 inches. Its stocky and rounded body contributes to its majestic presence.

Essential Care

Ensuring the well-being of a Black Moor Goldfish requires meticulous care and attention to detail.

Aquarium Setup

- Tank Size: A minimum of 20 gallons is recommended for a single Black Moor Goldfish. As they are social creatures, it is ideal to provide a larger tank for multiple individuals.
- **Filtration:** A robust filtration system is crucial to maintain pristine water quality. Canister filters or external power filters are highly effective.
- Substrate: While gravel is a popular substrate choice, it can be difficult to clean and may trap debris. Sand or fine-grained substrates are preferred as they provide a softer surface for the fish's sensitive barbels.
- Plants and Decorations: Live plants provide hiding places and oxygenation, while smooth-edged decorations prevent the fish from injuring their delicate fins.

Water Parameters

- **Temperature:** Black Moor Goldfish thrive in water temperatures between 65-75°F (18-24°C).
- **pH:** The optimal pH range for these fish is 6.5-7.5.
- Hardness: Medium to slightly hard water is ideal, with a general hardness (GH) of 6-15 dGH and carbonate hardness (KH) of 4-8 dKH.

Feeding


- Diet: The Black Moor Goldfish is an omnivore. A balanced diet should include high-quality flake food, frozen foods such as brine shrimp and bloodworms, and fresh vegetables like peas and spinach.
- Feeding Schedule: Adult Black Moor Goldfish should be fed once or twice daily, while younger fish may require more frequent meals.

Breeding

Breeding Black Moor Goldfish requires careful preparation and expertise.

- Breeding Season: The breeding season typically occurs during spring and summer, when the water temperature rises.
- Selection: Healthy and mature Black Moor Goldfish should be selected for breeding.
- Spawning Tank: A separate spawning tank is recommended to provide a controlled environment for breeding.
- Eggs and Fry: The female will release hundreds of eggs, which are fertilized by the male. The eggs will hatch within a few days, and the fry (baby fish) will require specialized care and feeding.


The Black Moor Goldfish is an extraordinary variety that captivates hobbyists with its unique telescoping eyes and elegant veiltail fins. With its playful nature and striking appearance, this fish adds a touch of enchantment to any aquarium. By understanding and fulfilling its specific needs, you can provide a thriving and harmonious environment for your beloved Black Moor Goldfish to flourish and delight for years to come.



Black Moor Goldfish by Clarice Brough

★★★★★ 4.7 out of 5
Language : English
File size : 958 KB
Text-to-Speech : Enabled
Screen Reader : Supported
Enhanced typesetting: Enabled
Print length : 17 pages





Understanding Pricing Policies and Profits, 2nd Edition: Your Key to Pricing Success

Unlock the Power of Pricing In today's competitive business landscape, pricing is a critical determinant of success....



The Power of Positivity: 51 Motivational Quotes to Inspire Your Daily Grind

In the tapestry of life, we encounter countless moments that test our resolve and challenge our spirits. Amidst the trials and tribulations, it is the flicker of hope and the...